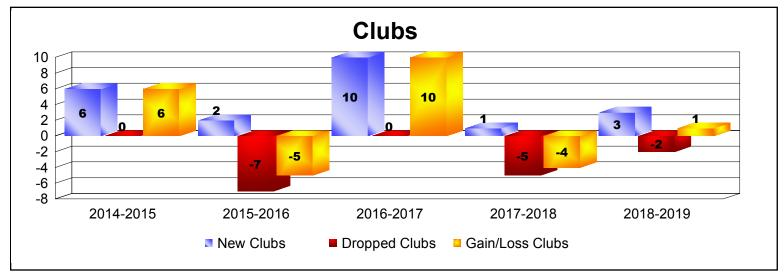
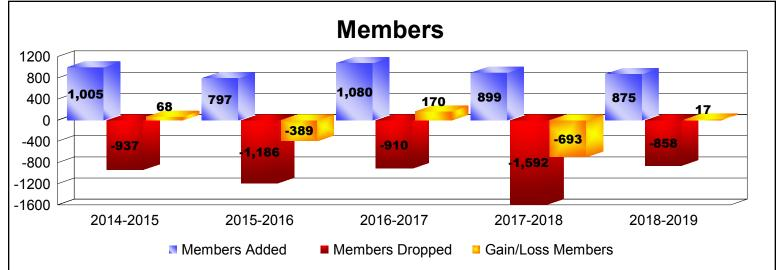
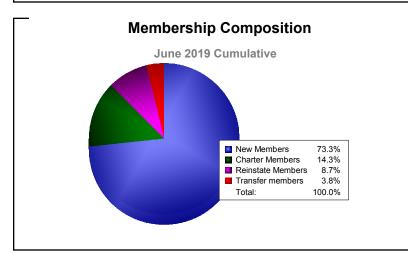
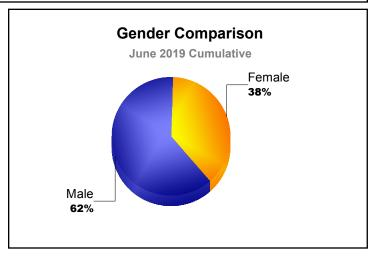
District 300A2 As of June 2019 Cumulative

| Year | New Clubs | Dropped Clubs | Gain/ Loss Clubs | New Members | Charter Members | Reinstate Members | Transfer Members | Total Member Added | Total Members Dropped | Gain/ Loss Members |
|-----------|--------------|------------------|------------------------|----------------|--------------------|----------------------|---------------------|--------------------------|-----------------------------|--------------------------|
| 2014-2015 | 6 | 0 | 6 | 684 | 237 | 64 | 20 | 1005 | -937 | 68 |
| 2015-2016 | 2 | -7 | -5 | 593 | 74 | 112 | 18 | 797 | -1186 | -389 |
| 2016-2017 | 10 | 0 | 10 | 674 | 331 | 61 | 14 | 1080 | -910 | 170 |
| 2017-2018 | 1 | -5 | -4 | 718 | 61 | 102 | 18 | 899 | -1592 | -693 |
| 2018-2019 | 3 | -2 | 1 | 641 | 125 | 76 | 33 | 875 | -858 | 17 |
| Average | 4 | -3 | 2 | 662 | 166 | 83 | 21 | 931 | -1097 | -165 |









MBR0065 Page 1 of 1 10/3/2019 3:08:38PM